County Mammal Report 2016

For Dumfriesshire, Kirkcudbrightshire and Wigtownshire

A report by Andy Riches, Mammal Society County Mammal Recorder for the Dumfries & Galloway Region

©Andy Riches slioch69@aol.com

This is the seventh annual mammal report for the region in the Twenty First century. The success of a document like this is entirely dependent on the quality and quantity of the records received and I am extremely grateful to all those who have contributed and continue to do so.

The change in format that began last year is continued in this report. This document comprises a single page on each recorded species with a large map of distribution for the current year and two smaller maps. One of the smaller maps shows the 2010 distribution, which acts as a baseline, and the other shows the previous year's records. The status section will record the present situation and there may be a brief note where relevant.

A second document, the Dumfries & Galloway Mammal Handbook, contains more specific information on each species with photographs and identification aids. This will be kept under review and updated as necessary. It does not contain maps or detailed distribution information.

Persons or organisations needing access to the full records for a species can apply by e-mailing the County Recorder dgmammals@aol.com.

The increase in the number of records received has continued in 2015 and I would like to thank the individuals and organisations listed below who have provided records or helped in other ways with the production of this report.

Borders Forest Trust Gwynneth Frame N.S.A. Ranger's Volunteers Chris Baines Ross Gemmell National Trust for Scotland

Cat Barlow Malcolm Ginns Peter Newsome

Judith Bartlett Ed Glenwright Ken Pardoe

Judy Baxter Alison Graham Liz Pardoe

Lorraine Bell Kirsty Griffiths Richard Patchett

Hester BingeSteve & Jeni GroverJim RaeDavid BonceyLes HarrisonKaren Ramoo

British Trust for Ornithology Angela Haigh Red Squirrels in South

(Scotland) Valerie Harrison Scotland
Ian Brown Rhiannon Hatfield Alan Reville
Martin Brown David Hawker Pete Robinson

Brian Henderson

Carifran Wildwood Group Pam Hazlehurst Phil Roe

Woodland Trust

Cree Valley Community H.M. Coastguard Police Scotland V Division

Malcolm Ross

Michael Curry Mark Hodgson Royal Society for the D.G.E.R.C Rob Jamieson Protection of Birds

Peter Dreghorn Pete Jeavons John Savory
Dumfries & Galloway Isabelle Jeffrey Isla Scott
Constabulary Stephanie Johnstone S.E.P.A.

Dumfries & Galloway Susan Jones Scottish Fire and Rescue

Council Ranger Service Helen Kelly Service Michael Durham Keith Kirk S.N.H.

Colin EverettJacqueline LittleScottish S.P.C.A.Derek FarrJane McCarthyFreda SeddonLisa FergusonFiona MackenzieViolet SinclairOwen FiggisTony MarshallRobin SloanForestry CommissionBarbara & Richard MearnsAllan Smith

Scotland George Moffatt Nick Smith-Saville
Les Foster Karl Munday Lindsay Talbot

Stan Tanner
Rick Taylor
Paul Taylorson
Dave Thompson

Guy Thomson Martin Tilstone Brian Wallace Hamish Waugh Wildfowl and Wetland Trust Anna White

Special thanks are due to Mark Pollitt of D.G.E.R.C.

<u>All records</u> of mammals, no matter how common you think they are, are very welcome and very important.

If you don't tell us the chances are that no one will.

You can submit records by e-mail to dgmammals@aol.com or by telephoning or texting to 07792-142446. The information required is:

- 1) What you saw [species and whether it was dead or alive].
- 2) Where you saw it [A general description, name of farm, road etc is fine].
- 3) When you saw it [ideally day, month and year but month and year will do].
- 4) Your name [you will be included in the list of contributors at the start of the report unless you prefer not to be].

Explanation of Status:

Status relates to the situation since 2010.

Number	of	Records

Rare: 1-20 records in last 20

vears

Scarce: under 5 records per

annum

Uncommon: 6-50 records per

annum

Fairly Common: 51-250 records

per annum

Common: 251-500 records per

annum

Abundant: over 500 records per

annum

Geographical Spread

Very Localised: records from 5

hectads or less

Localised: records from 6-10

hectads

Fairly Localised: records from 11-

15 hectads

Fairly Widespread: records from

16-39 hectads

Widespread: records from 40

hectads or more

Increase or Decline

Unknown: insufficient records to

determine

Declining:

Possible Decline:

Stable:

Possible Increase:

Increase:

Key to Maps:

The main map for each species shows the records for 2016, and the small maps show the records for 2010 and 2015, to enable comparisons to be made.

Each square on the maps is a hectad which consists of one hundred squares of 1x1 kilometres.

Hectads where a species is present in 76-100 of 1x1km squares are marked in blue.

Hectads where a species is present in 51-75 of 1x1km squares are marked in green.

Hectads where a species is present in 26-50 of 1x1km squares are marked in yellow.

Hectads where a species is present in 1-25 of 1x1km squares are marked in red.

Hectads where a species has previously been reported but which have no records in the current year are marked in grey.

Hectads where a species has not been reported since 2000 are left unmarked.

Hedgehog *Erinaceus europeaus*

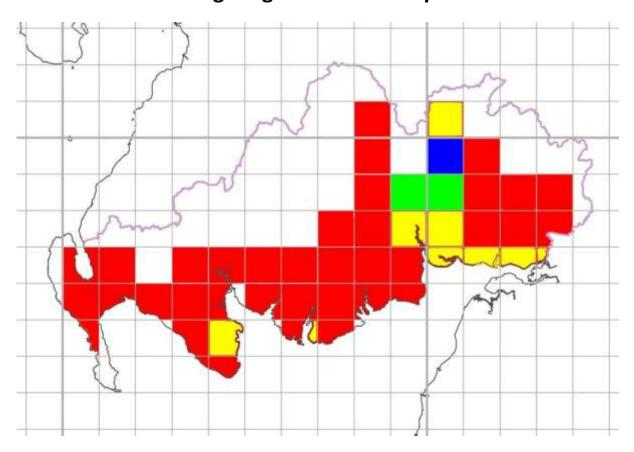


Figure 1 Hedgehog Records 2016

Status: Fairly Common/Fairly Widespread/Stable

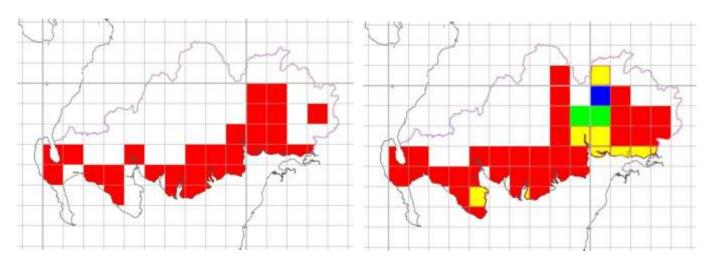


Figure 2 Hedgehog Records 2010

Figure 3 Hedgehog Records 2015

Mole Talpa europea

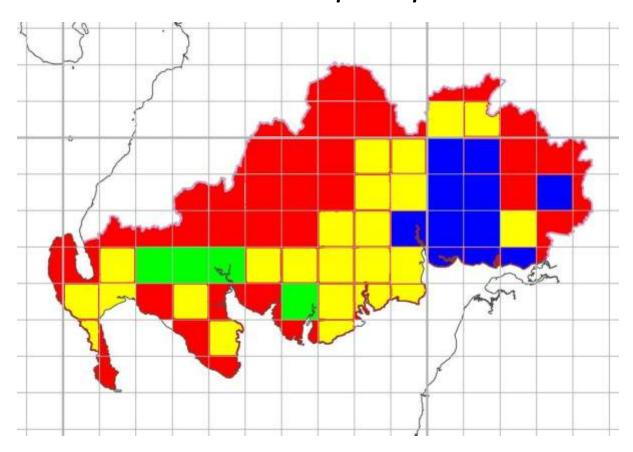


Figure 4 Mole Records 2016

Status: Common/Widespread/Stable

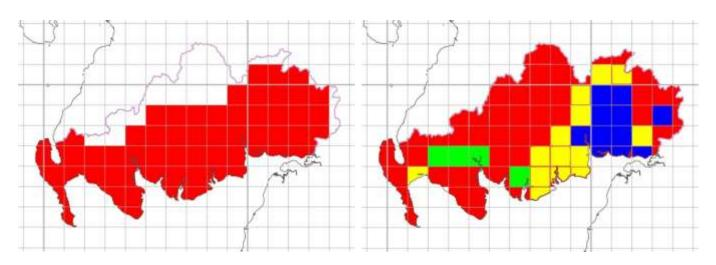


Figure 5 Mole Records 2010

Figure 6 Mole Records 2015

Common Shrew Sorex araneus

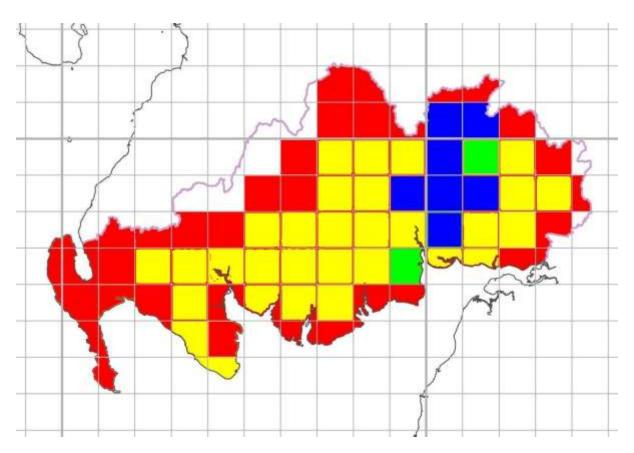


Figure 7 Common Shrew Records 2016

Status: Common/Widespread/Stable

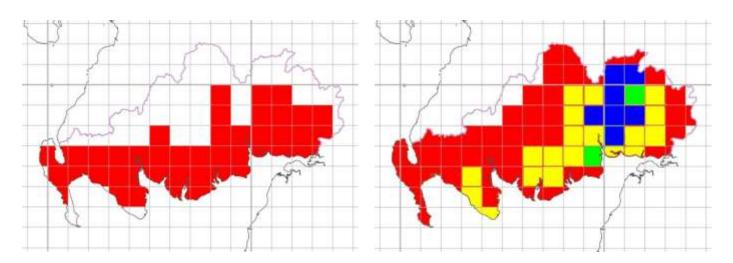


Figure 8 Common Shrew Records 2010

Figure 9 Common Shrew Records 2015

Pygmy Shrew Sorex minutus

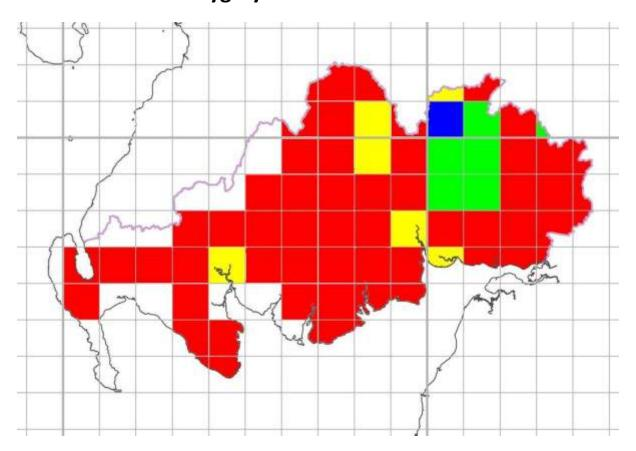


Figure 10 Pygmy Shrew Records 2016

Status: Fairly Common/Fairly Widespread/Stable

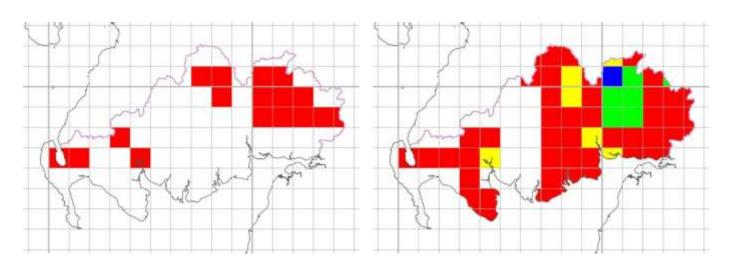


Figure 11 Pygmy Shrew Records 2010

Figure 12 Pygmy Shrew Records 2015

Water Shrew Neomys fodiens

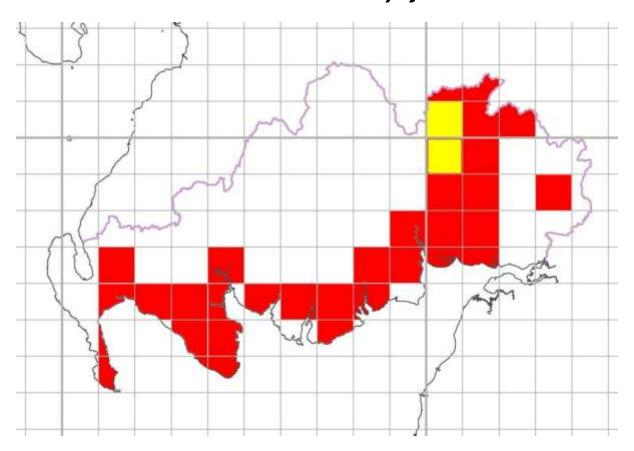


Figure 13 Water Shrew Records 2016

Status: Uncommon/Localised/Uncertain

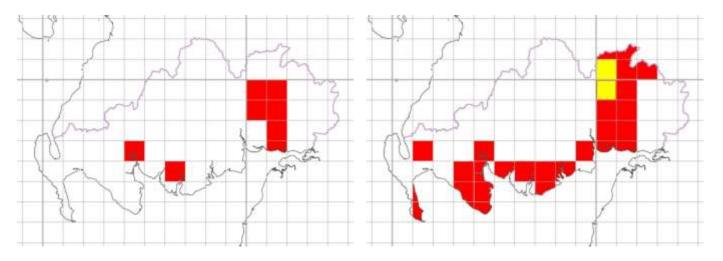


Figure 14 Water Shrew Records 2010

Figure 15 Water Shrew Records 2015

Common Pipistrelle Pipistrellus pipistrellus

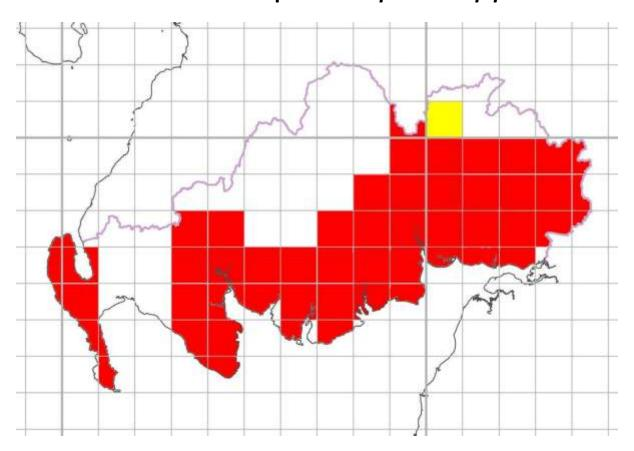


Figure 16 Common Pipistrelle Records 2016

Status: Fairly Common/Localised/Unknown

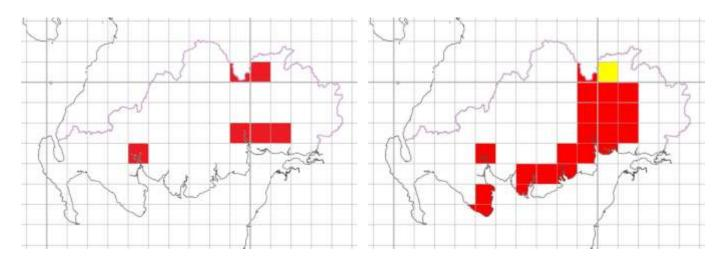


Figure 17 Common Pipistrelle 2010

Figure 18 Common Pipistrelle 2015

Soprano Pipistrelle Pipistrellus pygmaeus

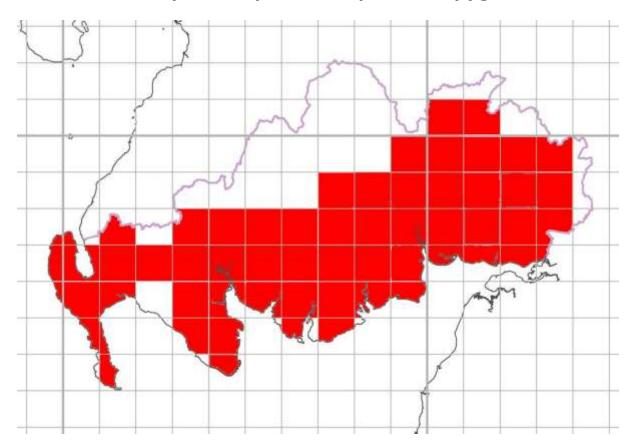


Figure 19 Soprano Pipistrelle 2016

Status: Uncommon/Localised/Unknown

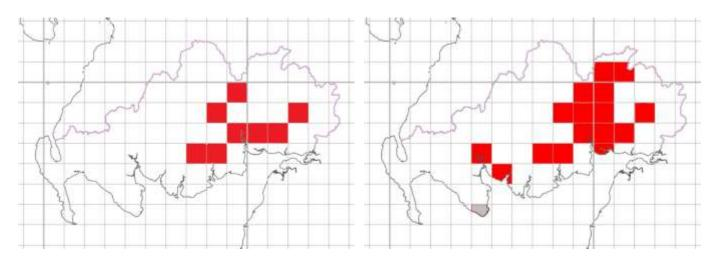


Figure 20 Soprano Pipistrelle 2010

Figure 21 Soprano Pipistrelle 2015

Brown long-eared Bat *Plecotus auritus*

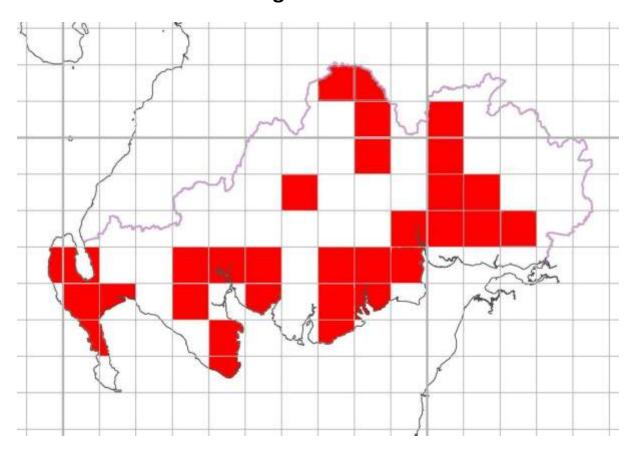


Figure 22 Brown long-eared Bat 2016

Status: Uncommon/Fairly Localised/Unknown

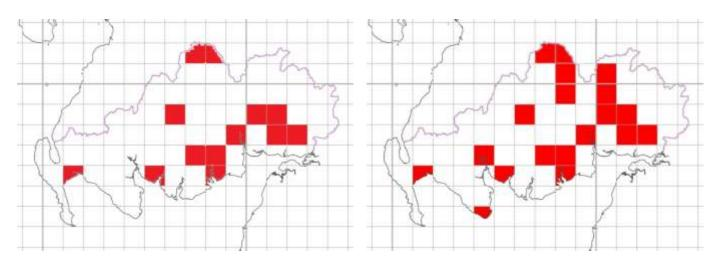


Figure 23 Brown long-eared Bat 2010

Figure 24 Brown long-eared Bat 2015

Noctule Nyctalus noctula

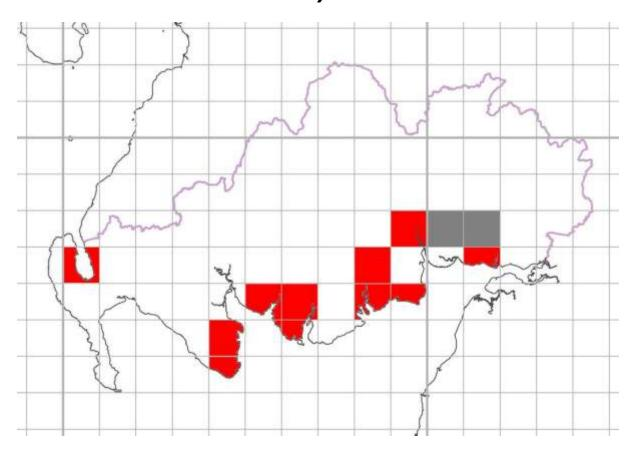


Figure 25 Noctule Records 2016

Status: Uncommon/Very Localised/Unknown

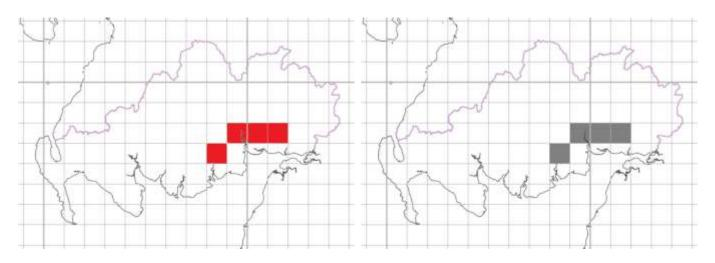


Figure 26 Noctule Records 2010

Figure 27 Noctule Records 2015

Natterer's Bat Myotis natterii

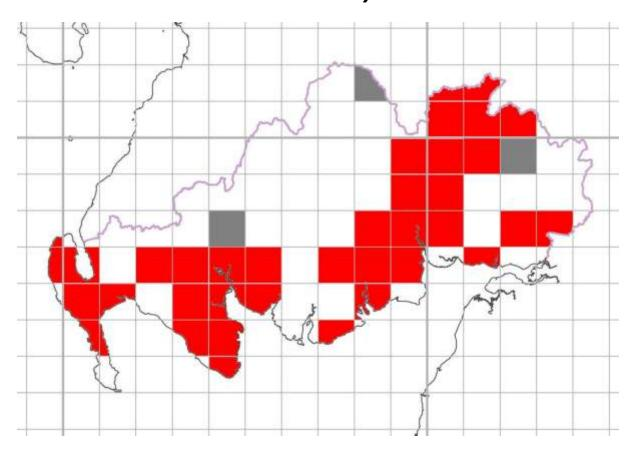


Figure 28 Natterer's Bat Records 2016

Status: Uncommon/Very Localised/Unknown

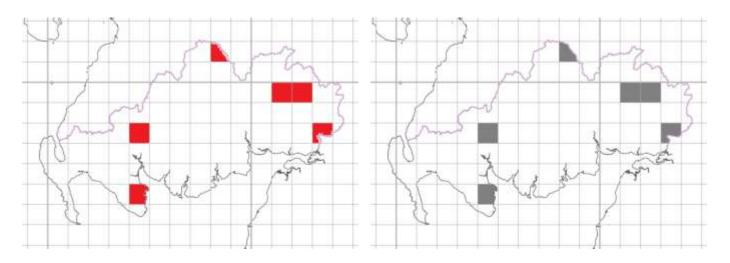


Figure 29 Natterer's Bat Records 2010

Figure 30 Natterer's Bat Records 2015

Daubenton's Bat Myotis daubentonii

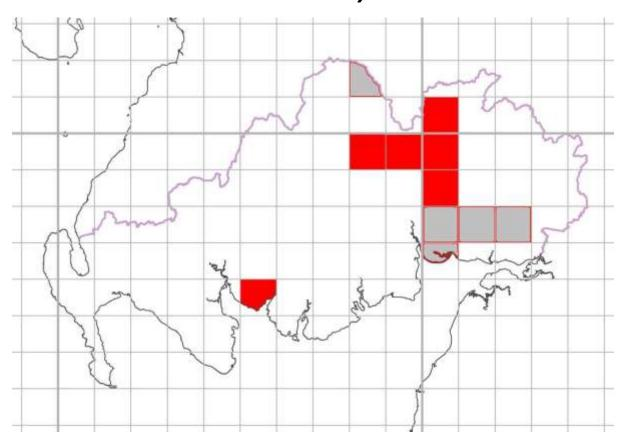


Figure 31 Daubenton's Bat Records 2016

Status: Uncommon/Localised/Unknown

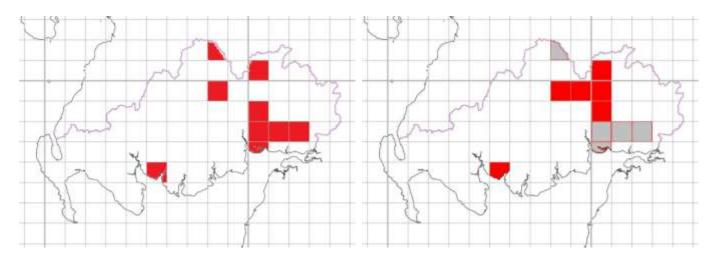


Figure 32 Daubenton's Bat Records 2010

Figure 33 Daubenton's Bat Records 2015

Whiskered Bat Myotis mystacinus

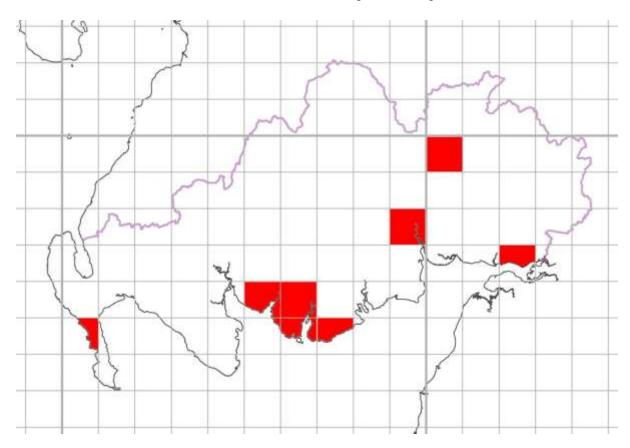


Figure 34 Whiskered Bat Records 2016

Status: Scarce/Very Localised/Unknown

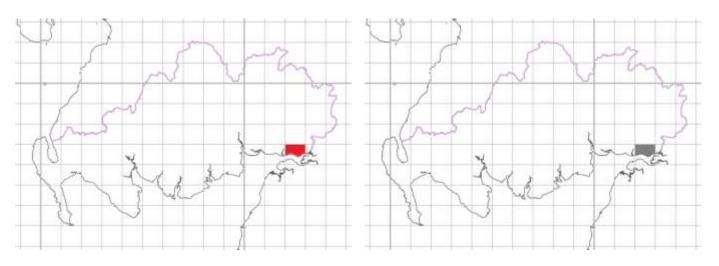


Figure 35 Whiskered Bat Records 2010

Figure 36 Whiskered Bat Records 2015

Red Squirrel Sciurus vulgaris

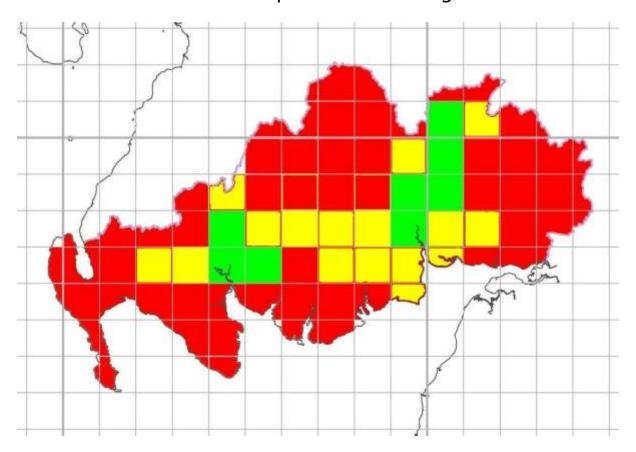


Figure 37 Red Squirrel Records 2016

Status: Common/Widespread/Stable/Seriously Endangered

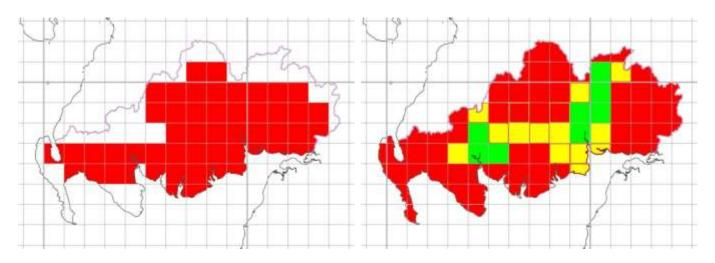


Figure 38 Red Squirrel Records 2010

Figure 39 Red Squirrel Records 2015

Grey Squirrel *Sciurus carolinensis*

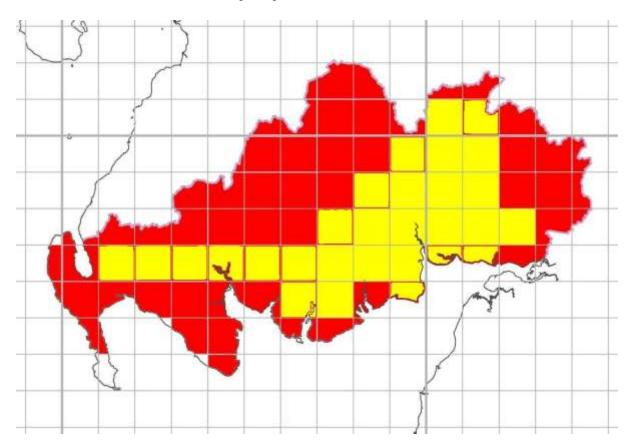


Figure 40 Grey Squirrel Records 2016

Status: Common/Widespread/Increasing/Invasive Pest

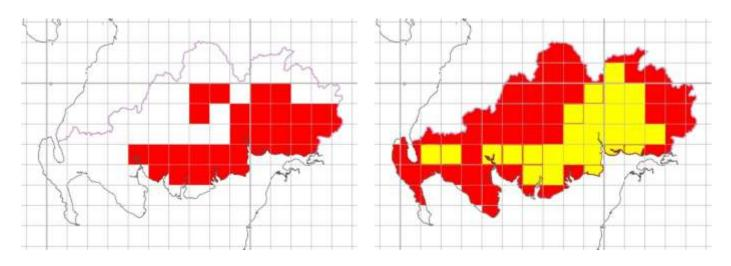


Figure 41 Grey Squirrel Records 2010

Figure 42 Grey Squirrel Records 2015

Bank Vole Myodes glareolus

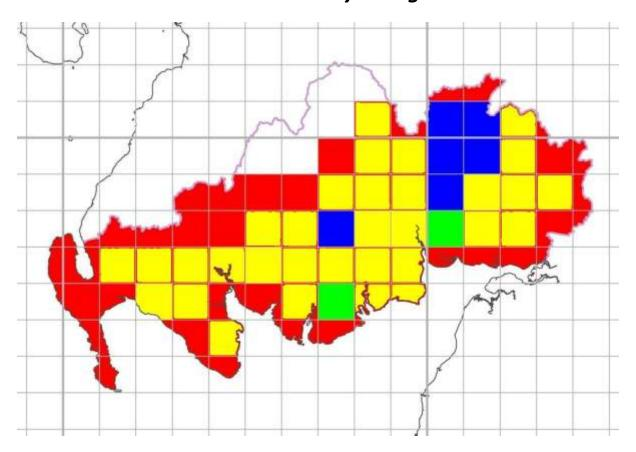


Figure 43 Bank Vole Records 2016

Status: Common/Widespread/Stable

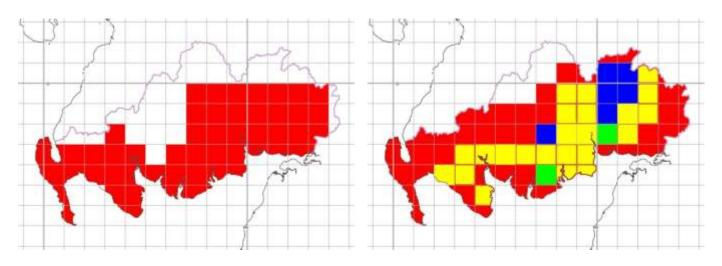


Figure 44 Bank Vole Records 2010

Figure 45 Bank Vole Records 2015

Short-tailed Field Vole Microtus agrestis

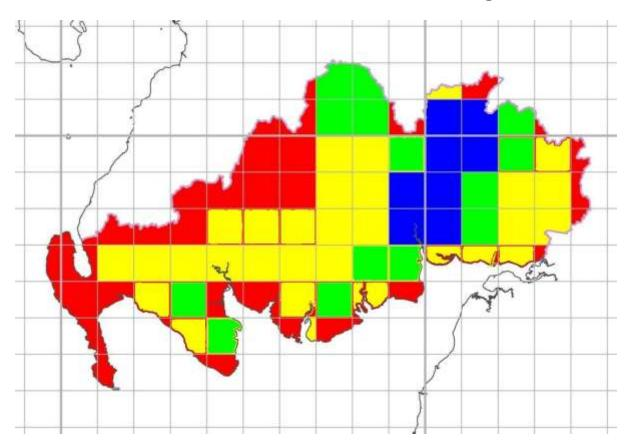


Figure 46 Field Vole Records 2016

Status: Abundant/Widespread/Stable

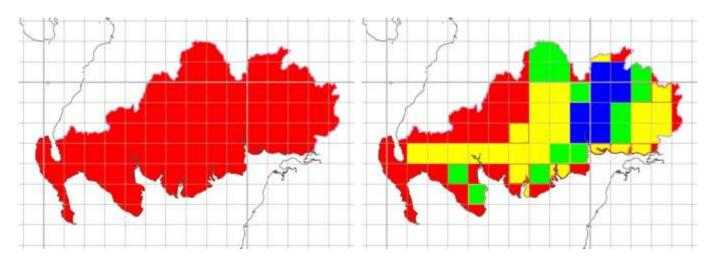


Figure 47 Field Vole Records 2010

Figure 489 Field Vole Records 2015

Water Vole Arvicola amphibious

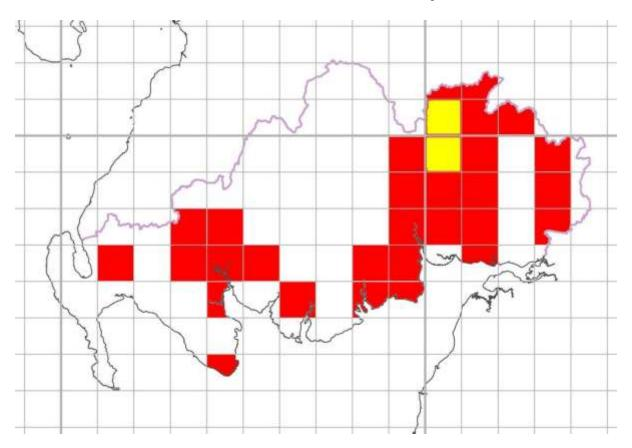


Figure 49 Water Vole Records 2016

Status: Uncommon/Fairly Localised/Stable/Endangered

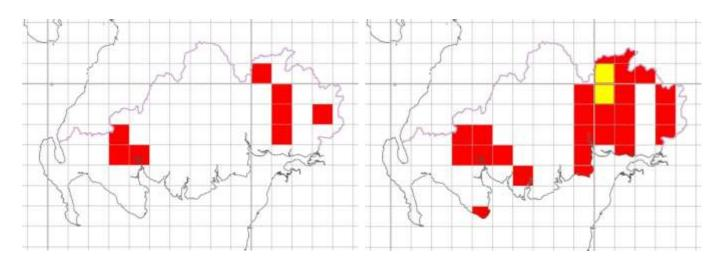


Figure 50 Water Vole Records 2010

Figure 51 Water Vole Records 2015

Wood (or Long-tailed Field) Mouse Apodemus sylvaticus

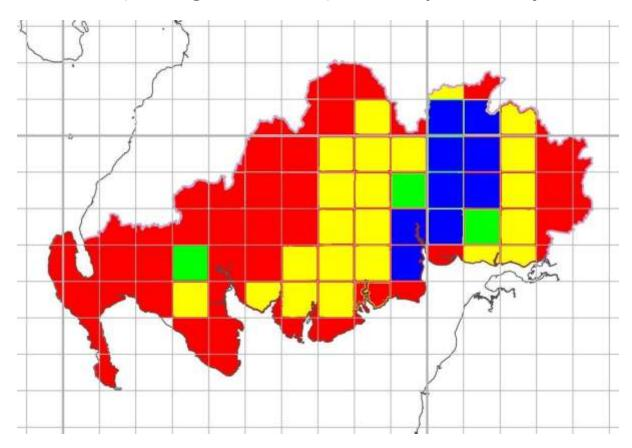


Figure 52 Wood Mouse Records 2016

Status: Common/Widespread/Stable

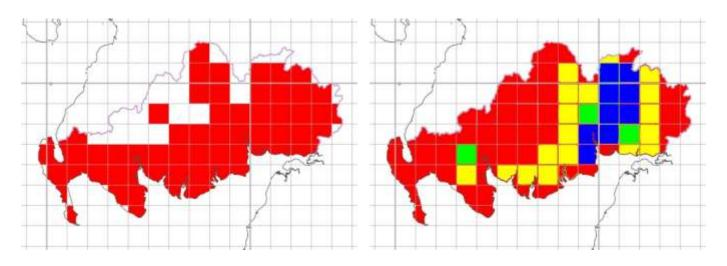


Figure 53 Wood Mouse Records 2010

Figure 54 Wood Mouse Records 2015

Harvest Mouse Micromys minutus

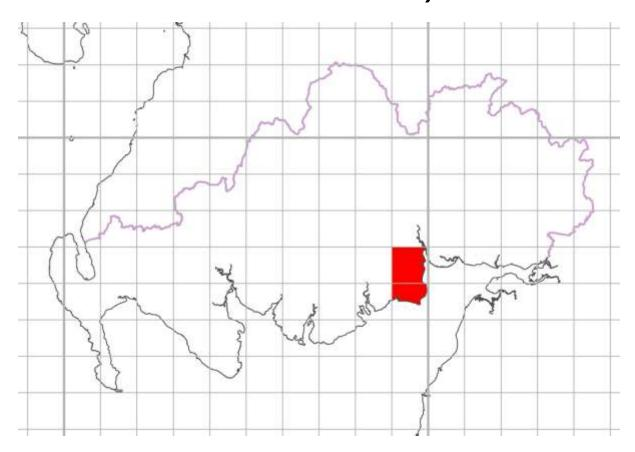


Figure 55 Harvest Muse Records 2016

Status: Rare/Very Localised/Endangered

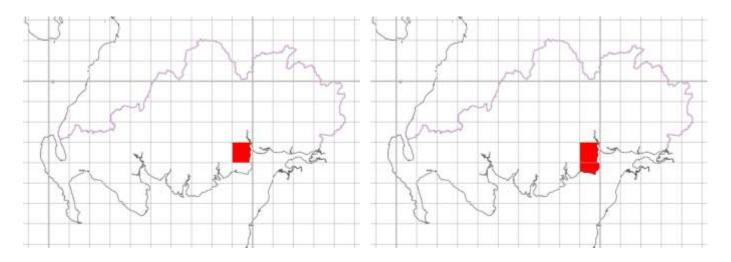


Figure 56 Harvest Mouse Records 2010

Figure 57 Harvest Mouse Records 2015

House Mouse Mus domesticus

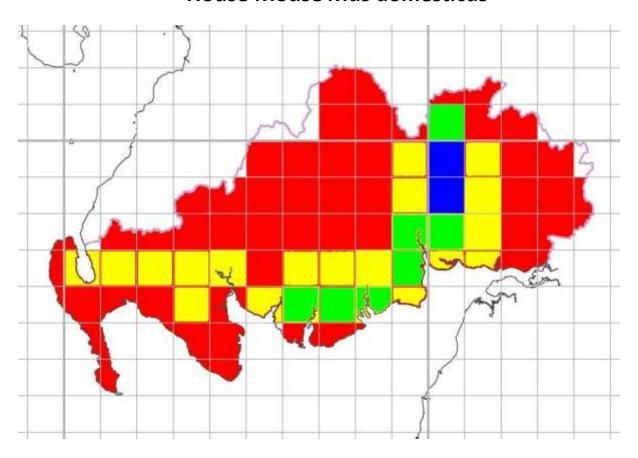


Figure 58 House Mouse Records 2016

Status: Common/Widespread/Stable

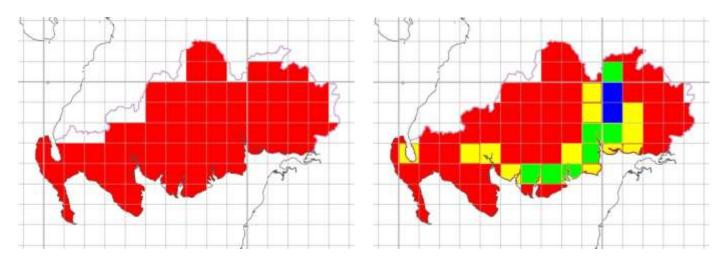


Figure 59 House Mouse Records 2010

Figure 60 House Mouse Records 2015

Brown Rat *Rattus norvegicus*

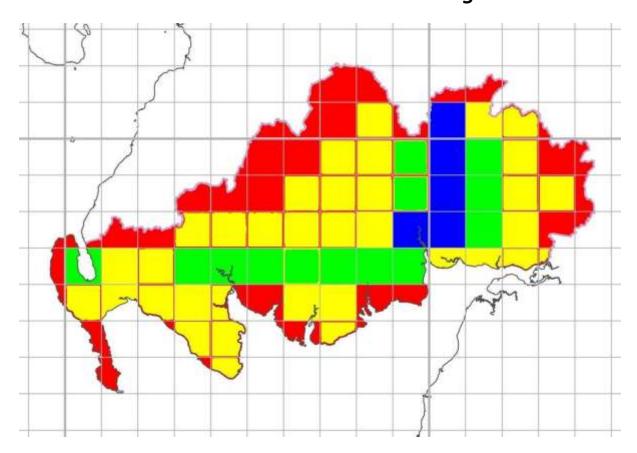


Figure 61 Brown Rat Records 2016

Status: Common/Widespread/Stable

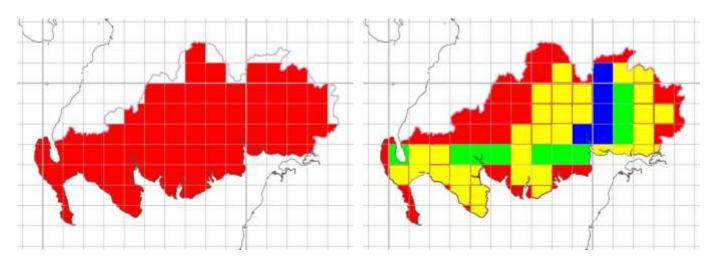


Figure 62 Brown Rat Records 2010

Figure 63 Brown Rat Records 2015

Rabbit Oryctlagus cuniculus

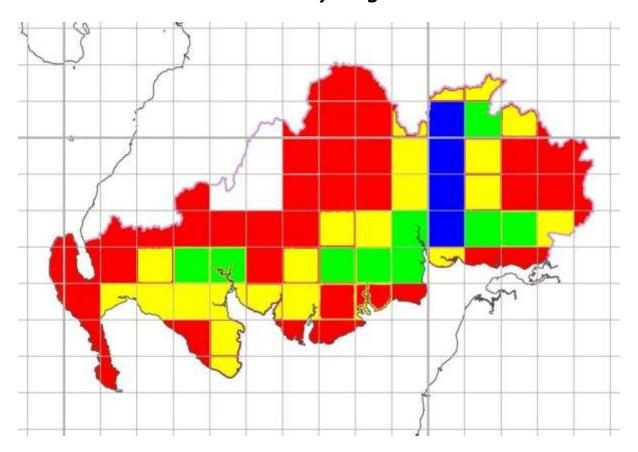


Figure 64 Rabbit Records 2016

Status: Common/Widespread/Declining

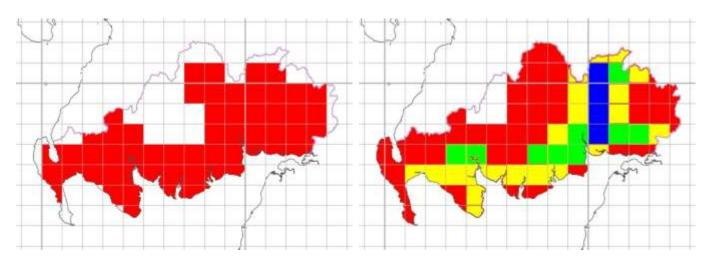


Figure 65 Rabbit Records 2010

Figure 66 Rabbit Records 2015

Brown Hare Lepus europaeus

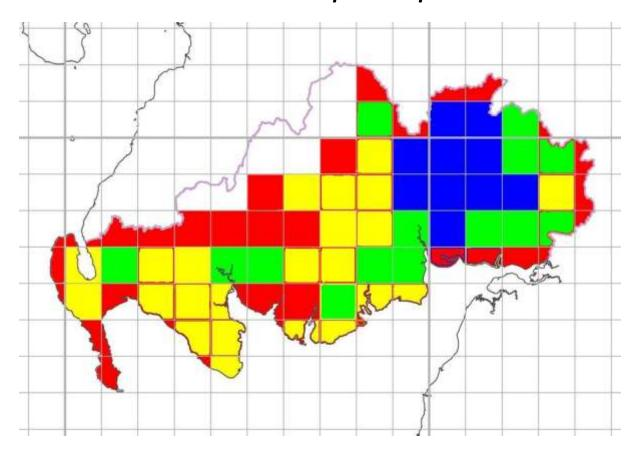


Figure 67 Brown Hare Records 2016

Status: Fairly Common/Fairly Widespread/Stable/ Seriously at risk from persecution by Man

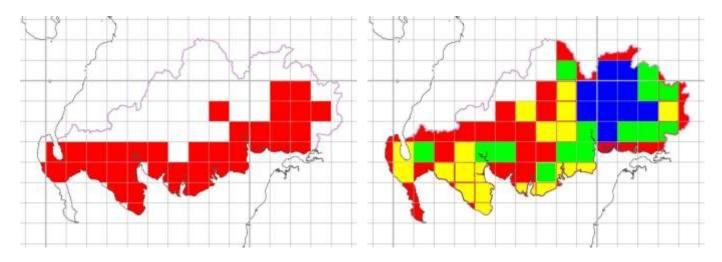


Figure 6810 Brown Hare Records 2010

Figure 69 Brown Hare Records 2015

Mountain Hare Lepus timidus

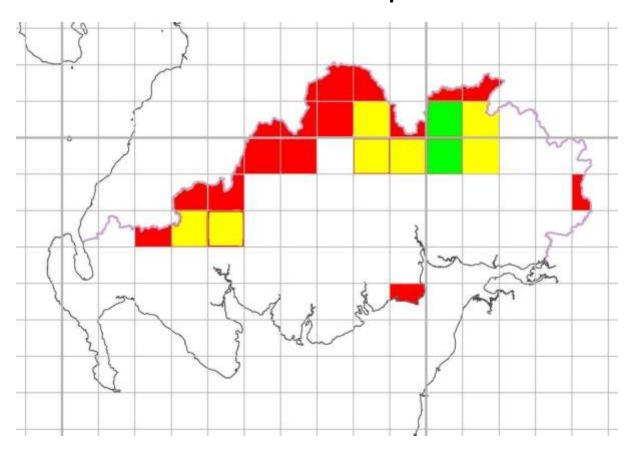


Figure 70 Mountain Hare Records 2016

Status: Uncommon/Localised/Stable

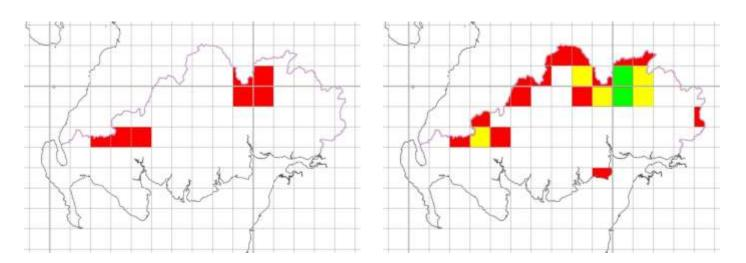


Figure 71 Mountain Hare Records 2010

Figure 72 Mountain Hare Records 2015

Red Fox Vulpes vulpes

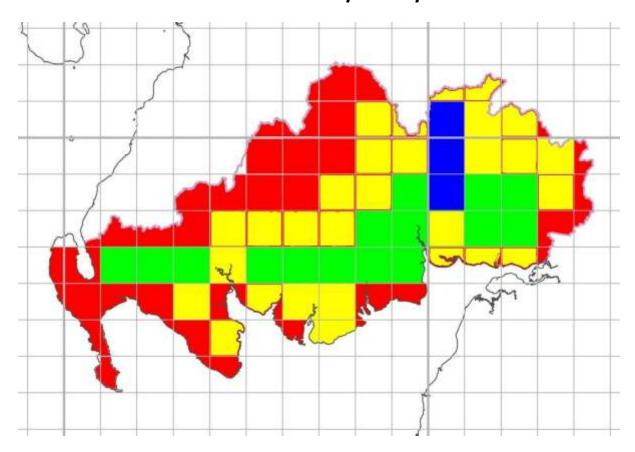


Figure 73 Red Fox Records 2016

Status: Common/Widespread/Stable

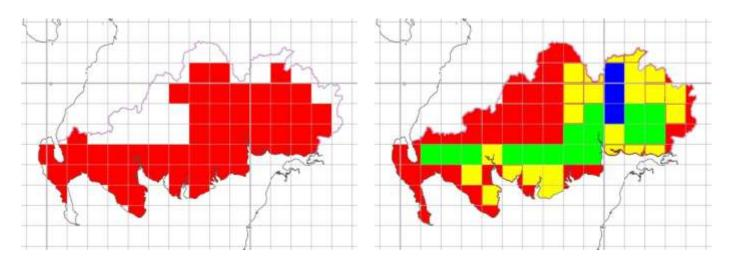


Figure 74 Red Fox Records 2010

Figure 7511 Red Fox Records 2015

Pine Marten Martes martes

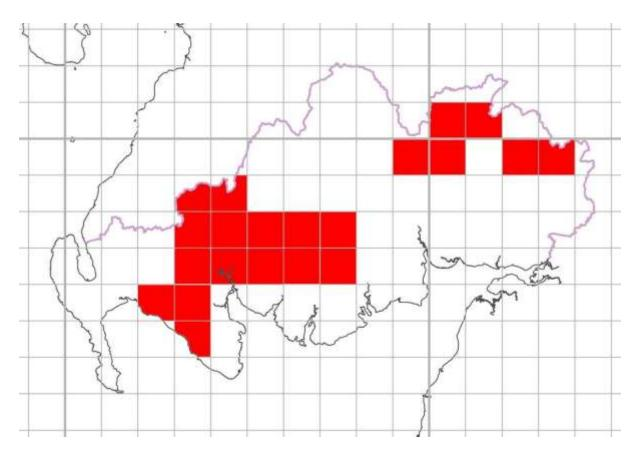


Figure 76 Pine Marten Records 2016

Status: Scarce/Fairly Localised/Endangered

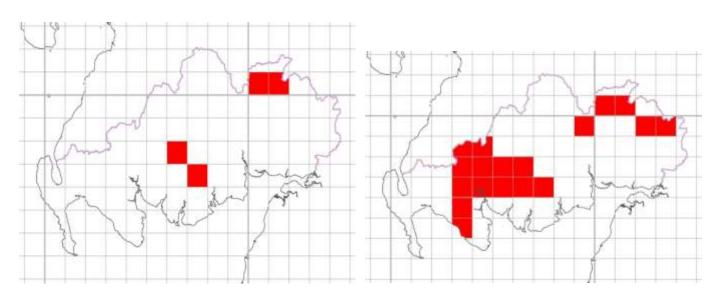


Figure 77 Pine Marten Records 2010

Figure 78 Pine Marten Records 2015

Stoat Mustela erminea

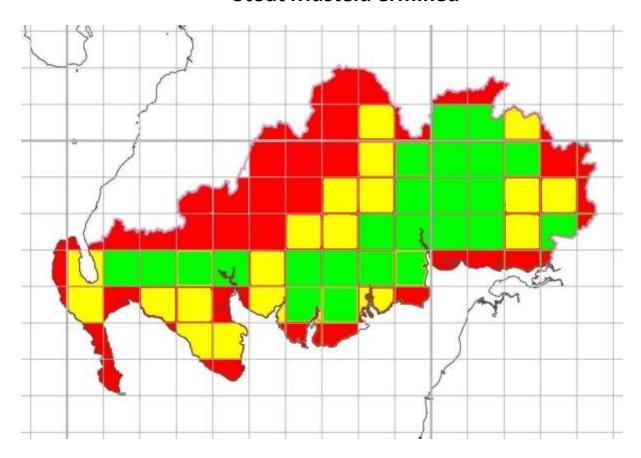


Figure 79 Stoat Records 2016

Status: Fairly Common/Widespread/Stable

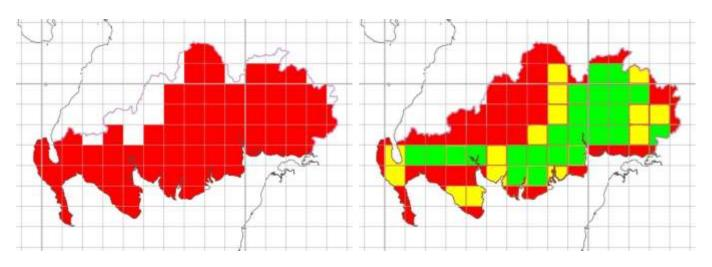


Figure 80 Stoat Records 2010

Figure 81 Stoat Records 2015

Weasel Mustela nivalis

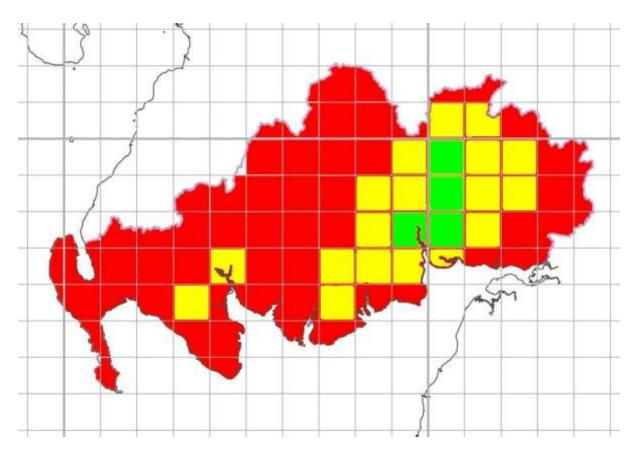


Figure 82 Weasel records 2016

Status: Fairly Common/Widespread/Stable

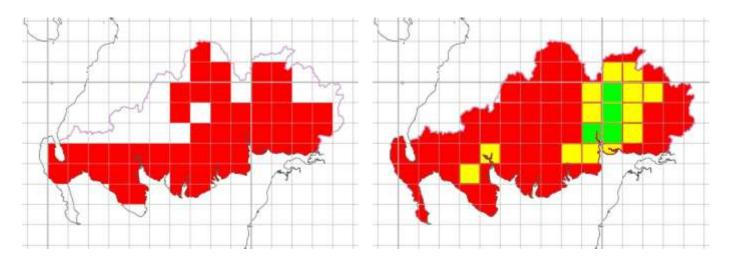


Figure 83 Weasel records 2010

Figure 84 Weasel Records 2015

Polecat Mustela putorious

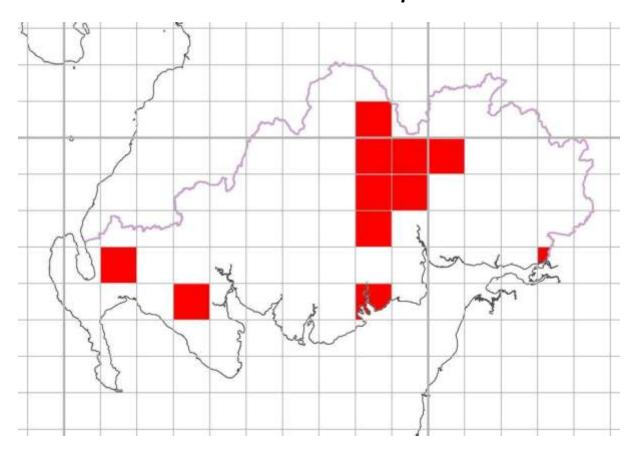


Figure 85 Polecat Records 2016

Status: Rare/Very Localised/Endangered

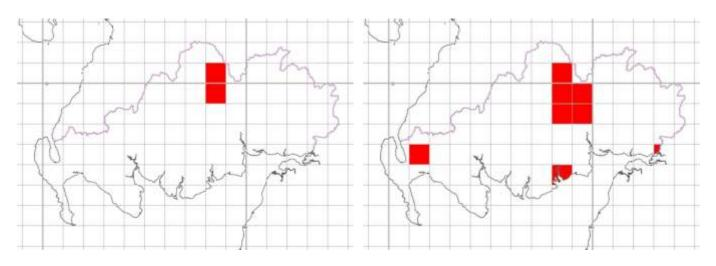


Figure 86 Polecat Records 2010

Figure 87 Polecat Records 2015

Badger Meles meles

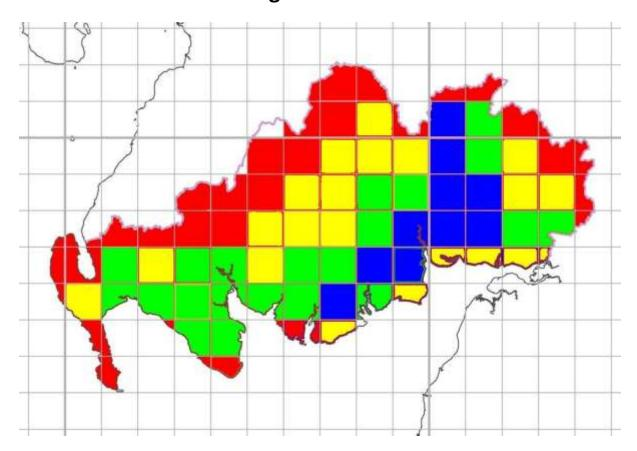


Figure 88 Badger Records 2016

Status: Common/Widespread/ Seriously at risk from persecution by Man

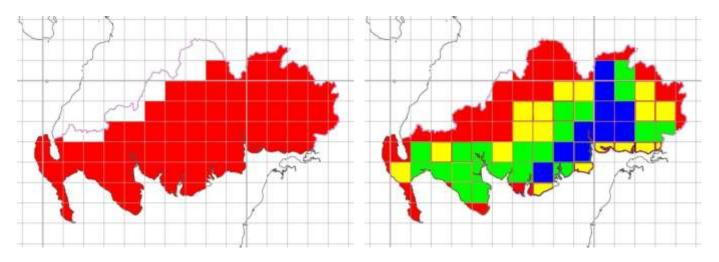


Figure 89 Badger Records 2010

Figure 90 Badger Records 2015

Otter Lutra lutra

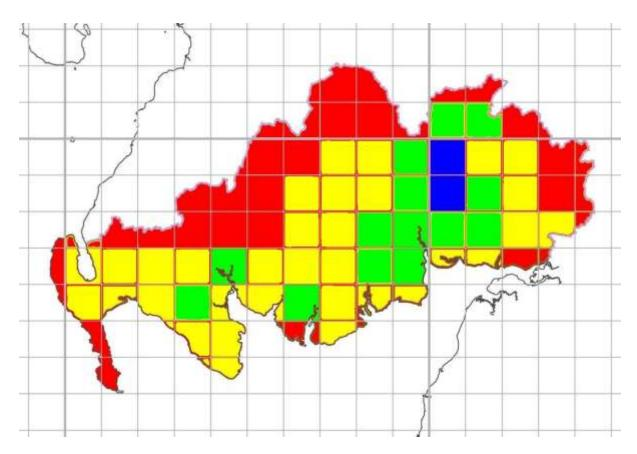


Figure 91 Otter Records 2016

Status: Fairly Common/Widespread/Increasing

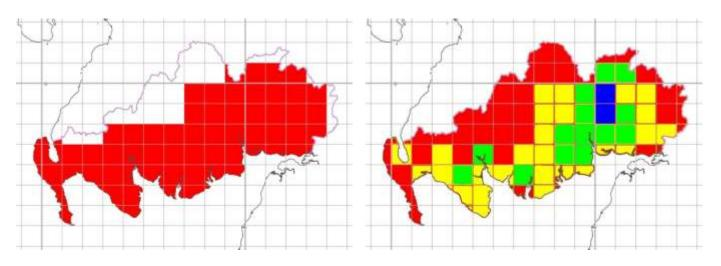


Figure 92 Otter Records 2010

Figure 93 Otter Records 2015

American Mink Neovison vison

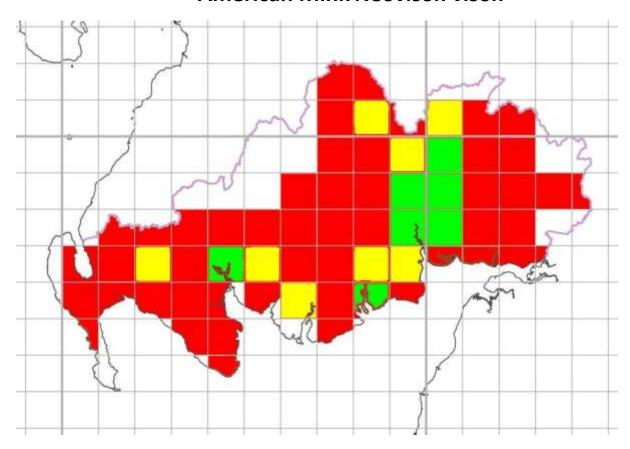


Figure 94 American Mink Records 2016

Status: Fairly Common/Fairly Widespread/ Invasive Pest

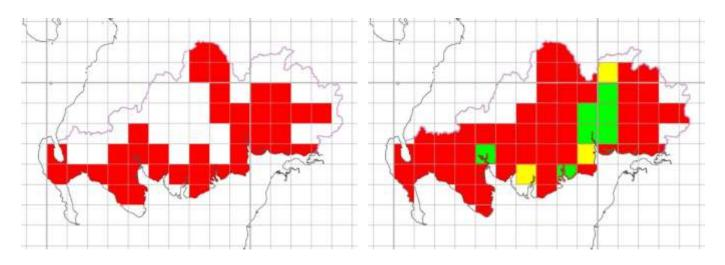


Figure 95 American Mink Records 2010

Figure 96 American Mink Records 2015

Red Deer Cervus elaphus

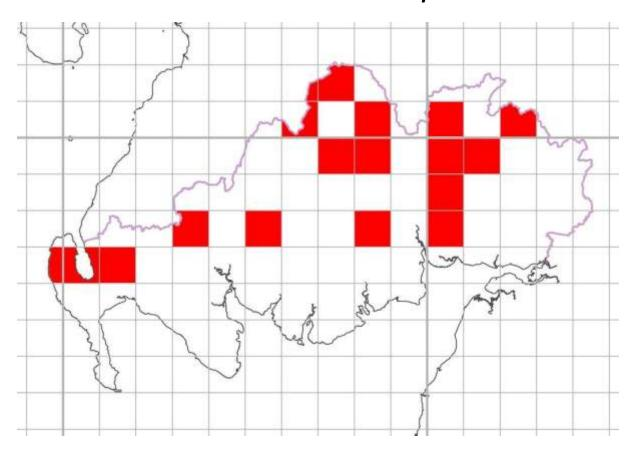


Figure 97 Red Deer Records 2016

Status: Common/Fairly Widespread/Stable

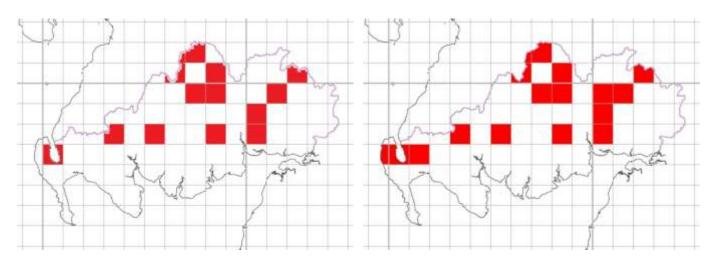


Figure 98 Red Deer Records 2010

Figure 99 Red Deer Records 2015

Roe Deer Capreolus capreolus

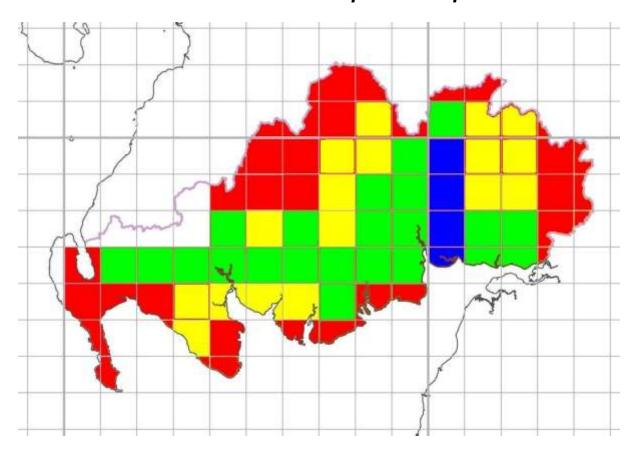


Figure 100 Roe Deer Records 2016

Status: Common/Fairly Widespread/Stable

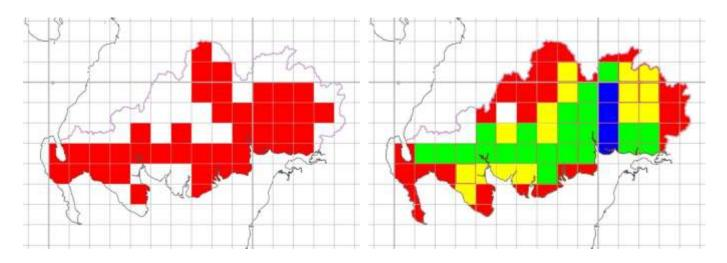


Figure 101 Roe Deer Records 2010

Figure 10212 Roe Deer Records 2015

Fallow Deer Dama dama

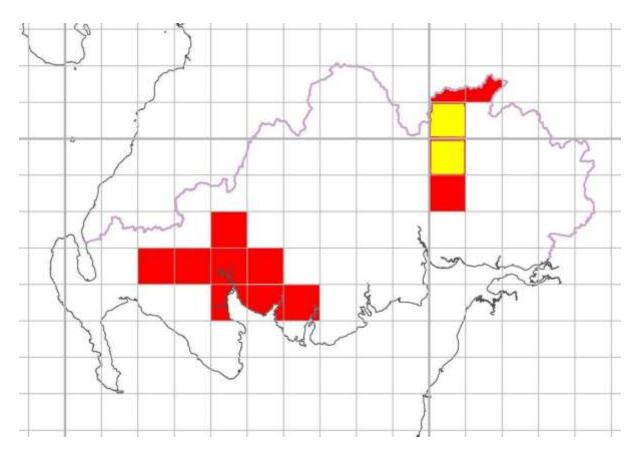


Figure 103 Fallow Deer Records 2016

Status: Common/Localised/Stable

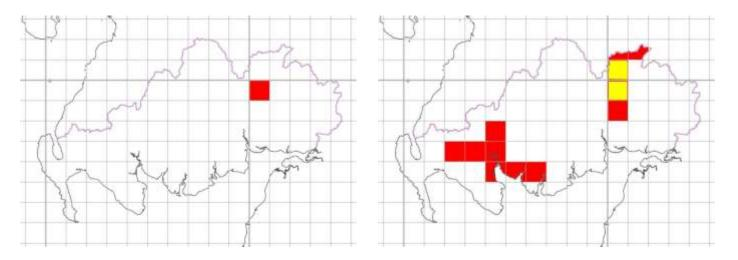


Figure 104 Fallow Deer Records 2010

Figure 105 Fallow Deer Records 2015

Sika Deer Cervus nippon

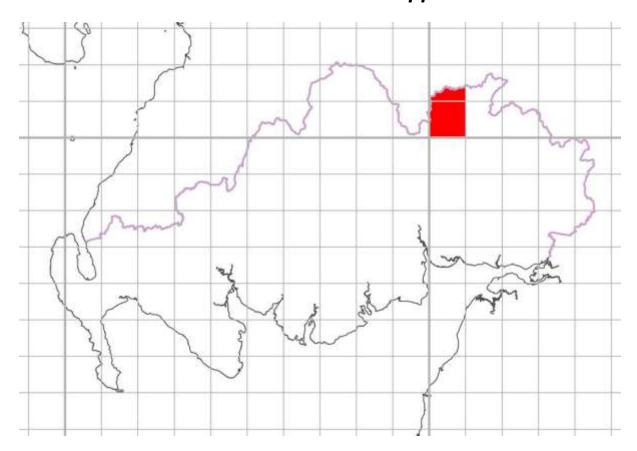


Figure 106 Sika Deer 2016

Status: Rare/Localised/Increasing

Not previously formally reported. But have been present since at least 2013.

Wild Boar Sus scrofa

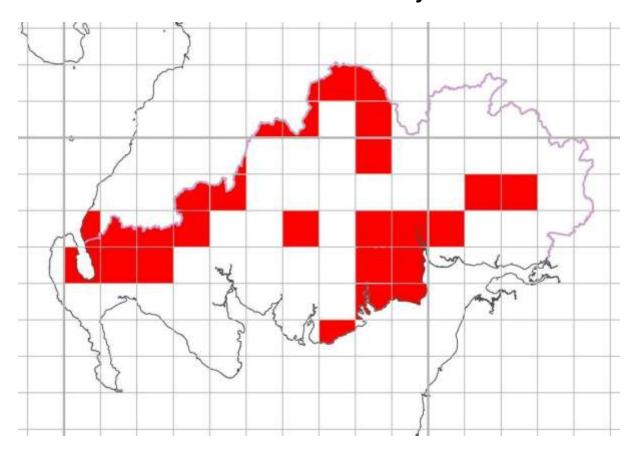


Figure 107 Wild Boar Records 2016

Status: Uncommon/ Fairly Widespread/Unknown

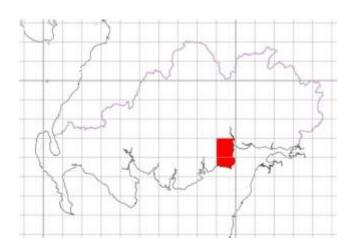


Figure 108 Wild Boar Records 2010

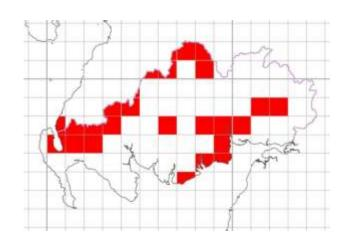


Figure 109 Wild Boar Records 2015

Feral Goat Capra hircus

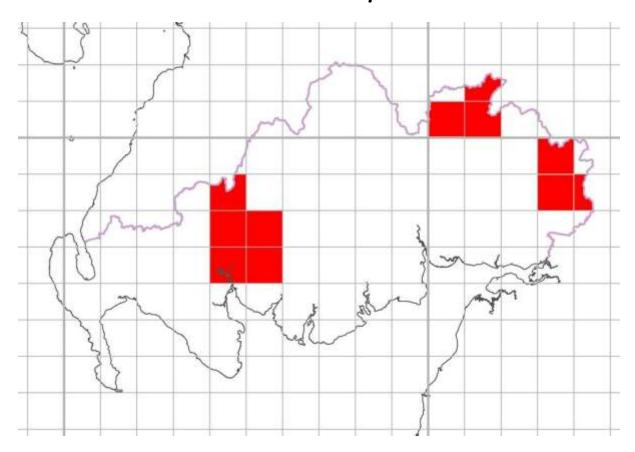


Figure 110 Feral Goat Records 2016

Status: Fairly Common/Very Localised/Possible Decline

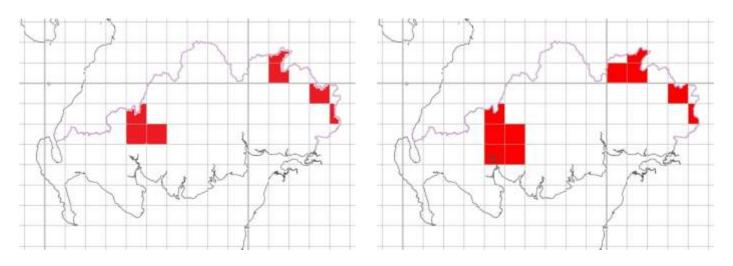


Figure 111 Feral Goat Records 2010

Figure 112 Feral Goat Records 2015

Common (or Harbour) Seal Phoca vitulina

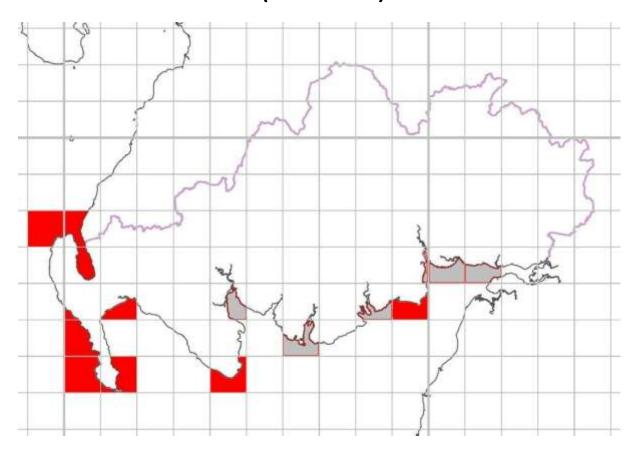


Figure 113 Common Seal Records 2016

Status: Uncommon/Widespread/Unknown

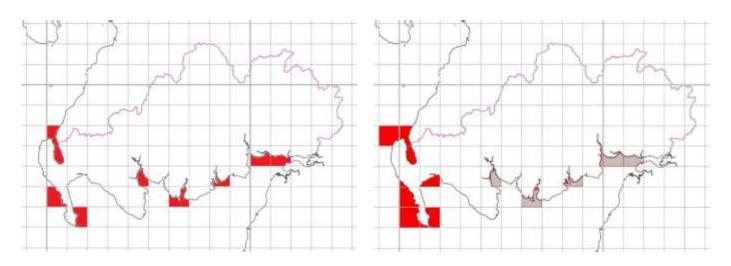


Figure 114 Common Seal Records 2010

Figure 115 Common Seal Records 2015

Grey Seal Halichoerus grypus

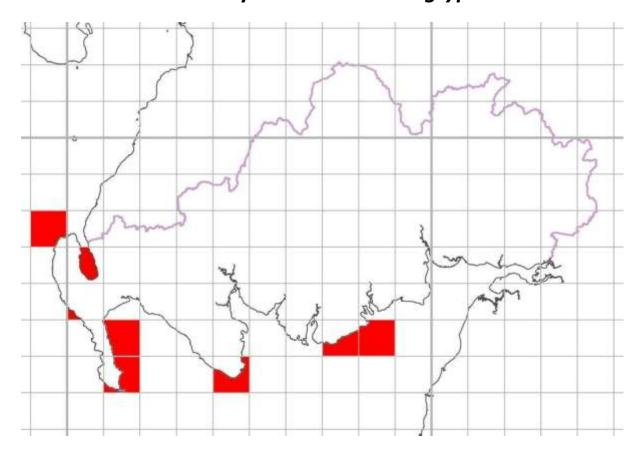


Figure 116 Grey Seal Records 2016

Status: Uncommon/Localised/Unknown

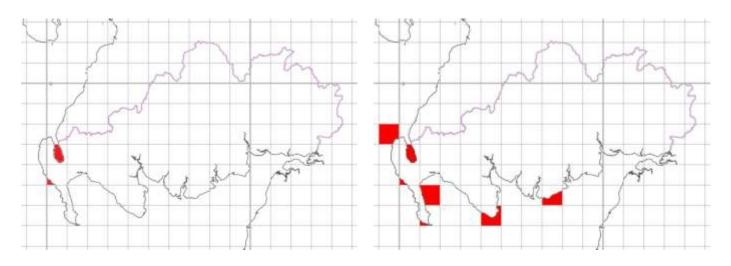


Figure 117 Grey Seal Records 2010

Figure 118 Grey Seal Records 2015

Atlantic White-sided Dolphin Lagenorhynchus acutus

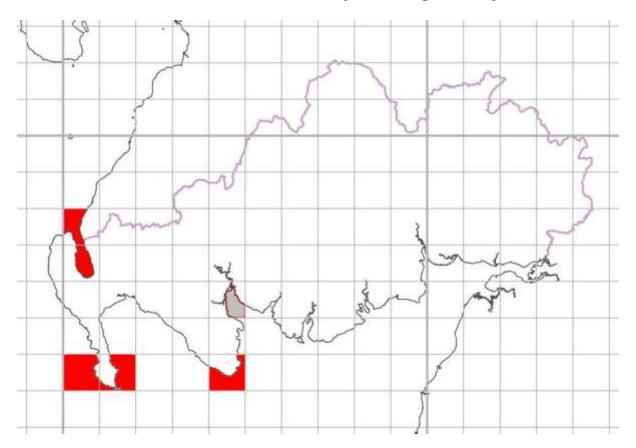


Figure 119 Atlantic White-sided Dolphin Records 2016

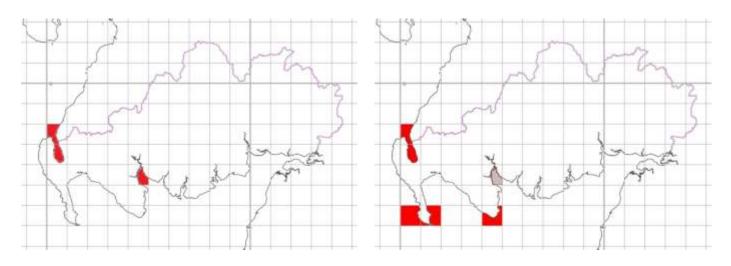


Figure 120 Atlantic White-sided Dolphin Records 2010

Figure 121 Atlantic White-sided Dolphin Records 2015

Common Dolphin Delphinus delphis

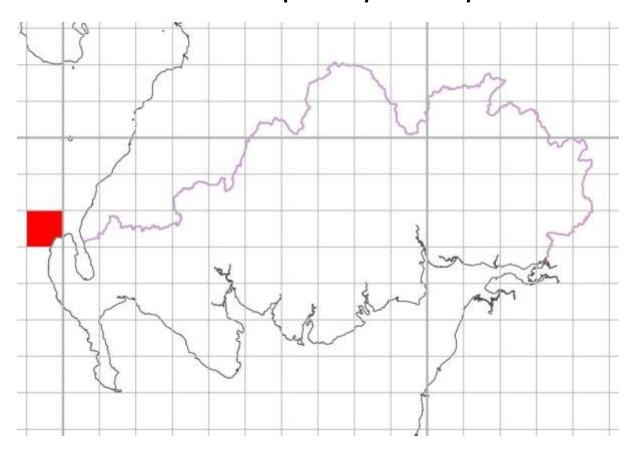


Figure 122 Common Dolphin Records 2016

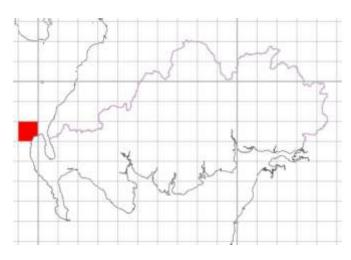


Figure 123 Common Dolphin Records 2015

Bottle-nosed Dolphin *Tursiops truncatus*

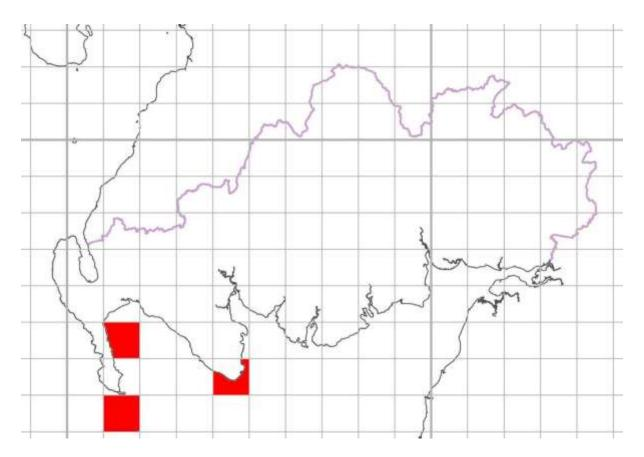


Figure 1324 Bottle-nosed Dolphin

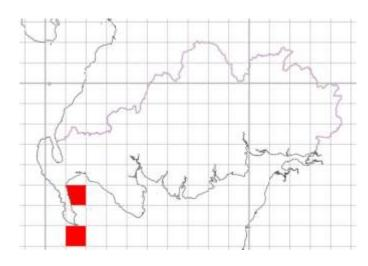


Figure 125 Bottle-nosed Dolphin Records 2015

Common or Harbour Porpoise Phocoena phocoena

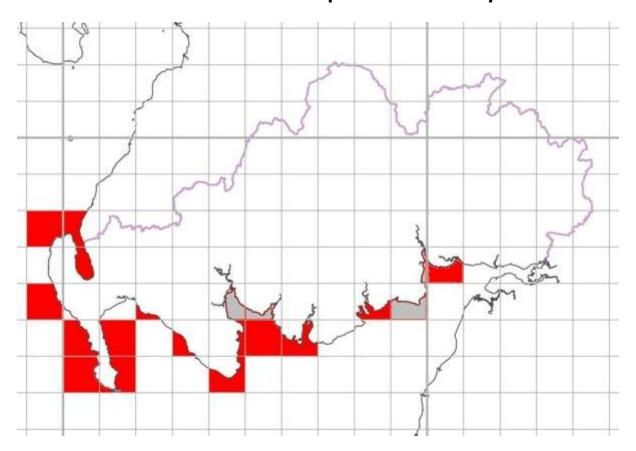


Figure 126 Common Porpoise Records 2016

Status: Scarce/Widespread/Unknown

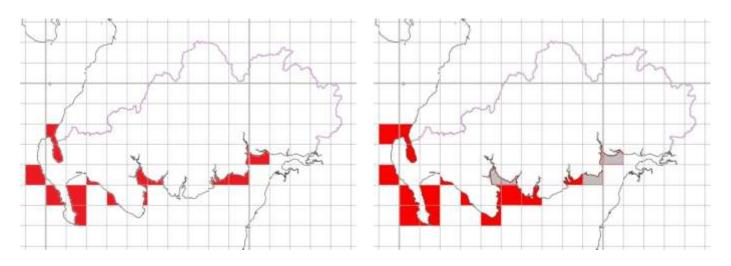


Figure 127 Common Porpoise Records 2010

Figure 128 Common Porpoise Records 2015

Minke Whale Balaenoptera auctorostrata

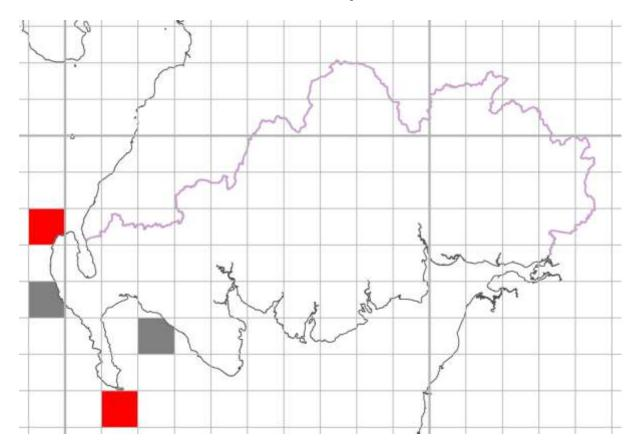


Figure 129 Minke Whale Records 2016

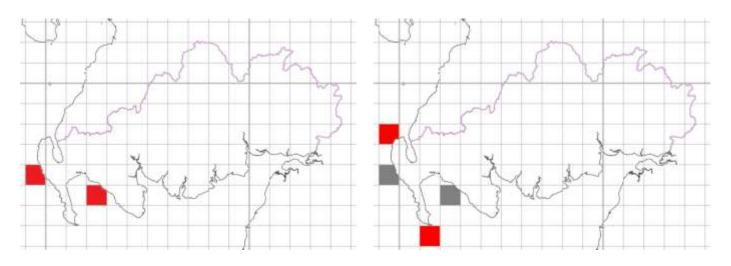


Figure 130 Minke Whale Records 2010

Figure 131 Minke Whale Records 2015

Humpback Whale Megaptera novaeangliae

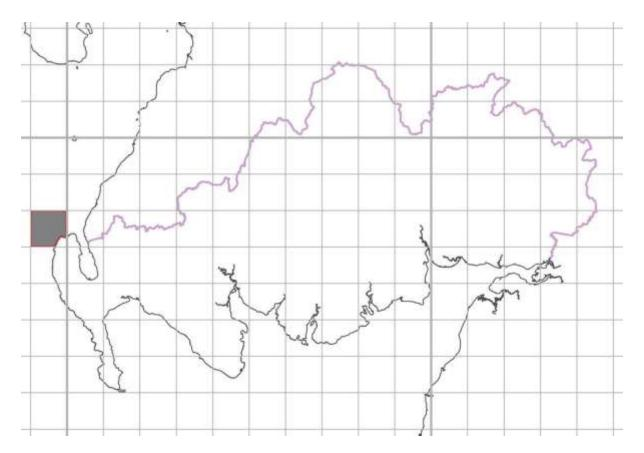


Figure 1432 Humpback Whale

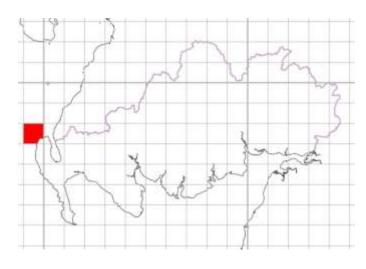


Figure 133 Humpback Whale Records 2015